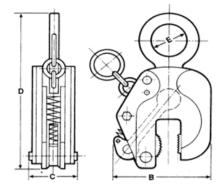
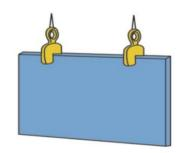


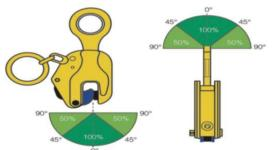


## VLC WORKING LOAD LIMIT (WLL)0.8T-10T

- Standard design clamp for vertical lifting of steel plates and structures. The spring-loaded tightening lock mechanism assures a positive clamping force.
- Clamps are equipped with a safety mechanism, ensuring the clamp does not slip when lifting force is applied and when laod is being lowered.
- The clampis locked in closed as well as in open position.
- Manufactured from high quality carbon steel.
- High-frequency quenching of die-forged special alloy steel gives greater durabulity to the cam.











Model	WLL (Ton)	Jaw Opening (mm)	Dimensions				Weight
			В	С	D	Е	(kg)
VLC 075	8.0	0 - 16					2.8
VLC 100	1.0	0 - 22	125	54	220-260	50	3.6
VLC 200	2.0	0 - 30	155	60	250-295	55	5.5
VLC 300	3.0	0 - 40	182	72	296-360	50	10
VLC 500	5.0	0 - 50	222	76	350-420	60	17
VLC 800	8.0	0 - 60	240	90	450-510	65	26
VLC 1000	10.0	0 - 80	285	95	470-590	80	32